

# <u>AN538</u>

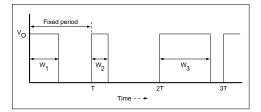
# **Using PWM to Generate Analog Output**

Pulse Width Modulated (PWM) waveforms which are basically digital waveforms, can be used as cheap Digital-to-Analog (D/A) converters with few external components. A wide variety of microcontroller applications exists that need analog output but do not require high resolution D/A converters. Some speech applications (talk back units, speech synthesis systems in toys, etc.) also do not require high resolution D/A converters. For these applications, Pulse Width Modulated outputs may be used to convert to analog outputs.

Conversion of PWM waveforms to analog signals involves the use of analog low-pass filters. This brief application note describes the design criteria of the analog filters necessary and the requirements of the PWM frequency. Later in this application note, a simple RC low-pass filter is designed to convert pulse-width modulated speech signals of 4 KHz bandwidth.

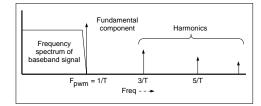
In a typical PWM signal, the base frequency is fixed, but the pulse width is a variable. The pulse width is directly proportional to the amplitude of the original unmodulated signal. In other words, in a PWM signal, the frequency of the waveform is a constant while the duty cycle varies (from 0 % to 100 %) according to the amplitude of the original signal. A typical PWM signal is shown in Figure 1.

#### FIGURE 1 - A TYPICAL PWM WAVEFORM



A Fourier analysis of a typical PWM signal (like the one depicted in Figure 1) shows that there is a strong peak at frequency  $F_n = 1/T$ . Other strong harmonics also exist at F = K/T, where K is an integer. These peaks are unwanted noise and should be eliminated. This requires that the PWM signal be low-pass filtered, thus eliminating these inherent noise components (see Figure 2).

#### FIGURE 2 - FREQUENCY SPECTRUM OF A PWM SIGNAL

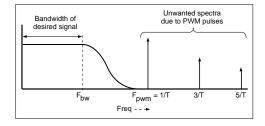


The band-width of the desired signal should thus be

#### $f_{bw} \ll (f_{pwm} = 1/T)$

If fbw is selected such that fbw=fpwm, then the external low-pass filter should be a brick-wall type filter. Brickwall type analog filters are very difficult and expensive to build. So, for practical purpose, the external low-pass filter should be as shown in Figure 3.

#### FIGURE 3 - EXTERNAL LOW-PASS FILTER



This means, fbw << fpwm

- or fpwm >> fbw
- => fpwm = K\*fbw (1)

where, K is a constant such that K >> 1

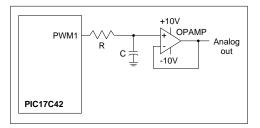
The value of K should be chosen depending upon by how many dB the inherent fundamental noise component of PWM be rejected. An example follows :

Example : It is required to design a simple RC low-pass filter to obtain an analog output from a pulse width modulated speech signal of bandwidth 4 KHz.

From eqn (1), choosing arbitrarily K = 5,

 $f_{pwm} = K^* f_{bw} = 5^* 4 \text{ KHz} = 20 \text{ KHz}.$ 

#### FIGURE 4 - RC FILTER CONNECTED TO PWM1 OF PIC17C42



Choosing, the -3 dB point at 4 KHz, and using the relation RC = 1/(2\* $\pi$ \*f), we get R = 4 K $\Omega$ , if C is chosen as 0.01  $\mu$ F :

$$R = 4.0 K\Omega$$
  
 $C = 0.01 \mu F$ 

Since the PWM frequency is selected as 20 KHz, the fundamental noise peak to be filtered is at 20 KHz. Now, lets calculate by how many dB the main peak of PWM signal is cut-off at 20 KHz :

 $(dB)20KHz = -10*log[1+ (2\pi f.RC)^2] = -14 dB.$ 

For many applications, this rejection of -14 dB will not suffice. Therefore instead of a simple RC low-pass filter, a higher order active low-pass filter may be necessary. Or if the microcontroller is capable of modulating at higher PWM frequencies, the rejection of noise will be more.

For example, using 8-bit resolution, the PIC17C42 can generate PWM frequency of 62.5 KHz.

At this frequency the attenuation of the PWM frequency is:

 $(dB)62.5KHz = -10^{*}log[1+ (2\pi f.RC)^{2}] = -24 dB.$ 

The higher frequency of the PIC17C42 PWM outputs makes it easier to generate analog output.

Author: Amar Palacherla Logic Products Division

# WORLDWIDE SALES & SERVICE

#### AMERICAS

#### **Corporate Office**

Microchip Technology Inc. 2355 West Chandler Blvd. Chandler, AZ 85224-6199 Tel: 602 786-7200 Fax: 602 786-7277 Technical Support: 602 786-7627 Web: http://www.mchip.com/microhip

#### Atlanta

Microchip Technology Inc. 500 Sugar Mill Road, Suite 200B Atlanta, GA 30350 Tel: 770 640-0034 Fax: 770 640-0307 Boston Microchip Technology Inc. 5 Mount Royal Avenue Marlborough, MA 01752 Tel: 508 480-9990 Fax: 508 480-8575 Chicago Microchip Technology Inc. 333 Pierce Road, Suite 180 Itasca, IL 60143 Tel: 708 285-0071 Fax: 708 285-0075 Dallas Microchip Technology Inc. 14651 Dallas Parkway, Suite 816 Dallas, TX 75240-8809 Tel: 214 991-7177 Fax: 214 991-8588 Dayton Microchip Technology Inc. 35 Rockridge Road Englewood, OH 45322 Tel: 513 832-2543 Fax: 513 832-2841 Los Angeles Microchip Technology Inc. 18201 Von Karman, Suite 455 Irvine, CA 92715 Tel: 714 263-1888 Fax: 714 263-1338 **New York** Microchip Technology Inc. 150 Motor Parkway, Suite 416 Hauppauge, NY 11788 Tel: 516 273-5305 Fax: 516 273-5335

### **AMERICAS** (continued)

San Jose

Microchip Technology Inc. 2107 North First Street, Suite 590 San Jose, CA 95131 Tel: 408 436-7950 Fax: 408 436-7955

## ASIA/PACIFIC

Hong Kong Microchip Technology Unit No. 3002-3004, Tower 1 Metroplaza 223 Hing Fong Road Kwai Fong, N.T. Hong Kong Tel: 852 2 401 1200 Fax: 852 2 401 3431 Korea Microchip Technology 168-1, Youngbo Bldg. 3 Floor Samsung-Dong, Kangnam-Ku, Seoul, Korea Tel: 82 2 554 7200 Fax: 82 2 558 5934 Singapore Microchip Technology 200 Middle Road #10-03 Prime Centre Singapore 188980 Tel: 65 334 8870 Fax: 65 334 8850 Taiwan Microchip Technology 10F-1C 207

#### Tung Hua North Road Taipei, Taiwan, ROC Tel: 886 2 717 7175 Fax: 886 2 545 0139

#### EUROPE

United Kingdom Arizona Microchip Technology Ltd. Unit 6, The Courtyard Meadow Bank, Furlong Road Bourne End, Buckinghamshire SL8 5AJ Tel: 44 0 1628 851077 Fax: 44 0 1628 850259 France Arizona Microchip Technology SARL 2 Rue du Buisson aux Fraises

91300 Massy - France Tel: 33 1 69 53 63 20 Fax: 33 1 69 30 90 79 Germany Arizona Microchip Technology GmbH

Gustav-Heinemann-Ring 125 D-81739 Muenchen, Germany Tel: 49 89 627 144 0 Fax: 49 89 627 144 44 Italy

Arizona Microchip Technology SRL Centro Direzionale Colleoni Palazzo Pegaso Ingresso No. 2 Via Paracelso 23, 20041 Agrate Brianza (MI) Italy Tel: 39 039 689 9939 Fax: 39 039 689 9883

#### JAPAN

Microchip Technology Intl. Inc. Benex S-1 6F 3-18-20, Shin Yokohama Kohoku-Ku, Yokohama Kanagawa 222 Japan Tel: 81 45 471 6166 Fax: 81 45 471 6122

9/22/95

All rights reserved. © 1995, Microchip Technology Incorporated, USA.

Information contained in this publication regarding device applications and the like is intended through suggestion only and may be superseded by updates. No representation or warranty is given and no liability is assumed by Microchip Technology Incorporated with respect to the accuracy or use of such information, or infringement of patents or other intellectual property rights arising from such use or otherwise. Use of Microchip's products as critical components in life support systems is not authorized except with express written approval by Microchip No licenses are conveyed, implicitly or otherwise, under any intellectual property rights. The Microchip logo and name are registered trademarks of Microchip Technology Inc. All rights reserved. All other trademarks mentioned herein are the property of their respective companies.